

Warp5 Framework

This template is based on the Warp5 framework. Warp5 is a fast and powerful template framework for Joomla that lets you create sophisticated Joomla templates in no time. It provides a hybrid fluid-pixel grid and all the elaborate functionalities that make our templates easy to edit, nice to look at and super fast, in every browser. Visit the [Warp5 website](#) and take a look at all [the features...](#)

Menu System

The menu system enhances Joomla's menu functions to create clearly arranged interfaces even for comprehensive sites. [Learn more...](#)

Module System

The module system provides a clear grid for Joomla modules and a wide diversity of templates for module variations. [Learn more...](#)

Design and Styles

We included a lot of different module and typography styles. So you can give your site a unique look and it will also ease your work when setting up your content.

Module Variations

This template comes with a wide variety of module stylings in many different shapes and colours. Take a look at all the different [module variations.](#)

Typography

This templates delivers you sophisticated typography and various stylings. Take a look at the [style guide](#) about all possible HTML tag styles.

Installation and Customization

New to YOOtheme? Don't worry! We provide a lot help to install and cutomize our tempaltes to get you started right away with your web project.

Installation Package

We provide a full Joomla installation package with the demo content of the website for this template. So you can take a look at how everything is set up in the Joomla backend.

Make sure you click "Install Sample Data" during the installation process.

Slice

d Image Source Files

The editable fully sliced image source files of this template are available as download. With them you can completely customise your template's look to match your or your client's corporate identity.

Adobe Fireworks CS3 or higher is required to edit the image source files.

Compatibility

This template is fully compatible with all YOOtheme products like the [YOOtools](#) , the [ZOO](#) and the [Teamlog extension](#)

All YOOtools extensions are working right out of the box. Take a look at the demo pages and watch the video tutorials.

- [YOOaccordion](#) 

























- [YOOcarousel](#) 



- [YOOdrawer](#) 



-	YOOslider	
		
-	YOOscroller	
		
-	YOOsearch	
		
-	YOOgallery	
		
-	YOOmaps	
		
-	YOOtweet	
-	YOOtooltip	
		
-	YOOtoppanel	
		
-	YOOeffects	
-	YOOlogin	
		
-	YOOholidays	
-	YOOiecheck	
-	YOOsnapshots	
		

Basic Help

Learn more about how to install and set up a YOOtheme template and go to the [Warp5](#)

[documentation](#)

.